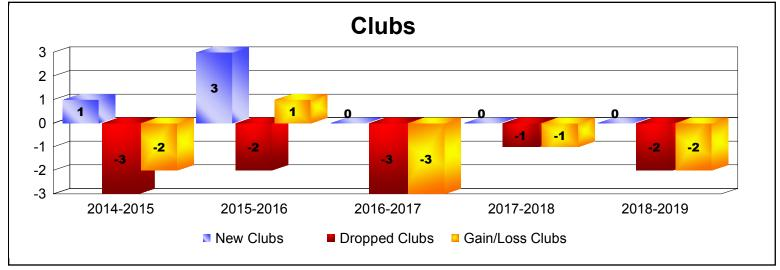
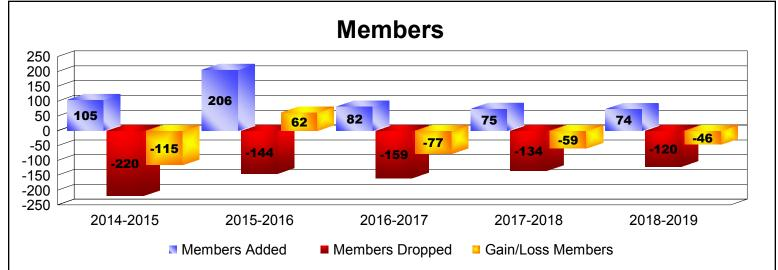
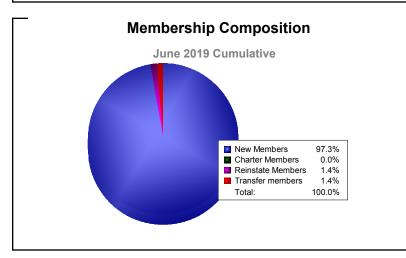
District 34 B

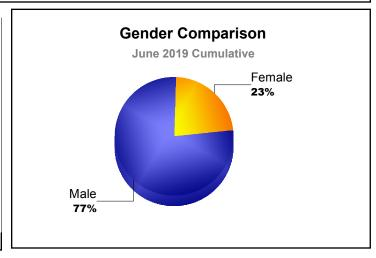
As of June 2019 Cumulative

Year	New Clubs	Dropped Clubs	Gain/ Loss Clubs	New Members	Charter Members	Reinstate Members	Transfer Members	Total Member Added	Total Members Dropped	Gain/ Loss Members
2014-2015	1	-3	-2	74	29	0	2	105	-220	-115
2015-2016	3	-2	1	102	89	12	3	206	-144	62
2016-2017	0	-3	-3	65	8	2	7	82	-159	-77
2017-2018	0	-1	-1	68	1	1	5	75	-134	-59
2018-2019	0	-2	-2	72	0	1	1	74	-120	-46
Average	1	-2	-1	76	25	3	4	108	-155	-47









MBR0065 Page 1 of 1 10/3/2019 3:12:14PM